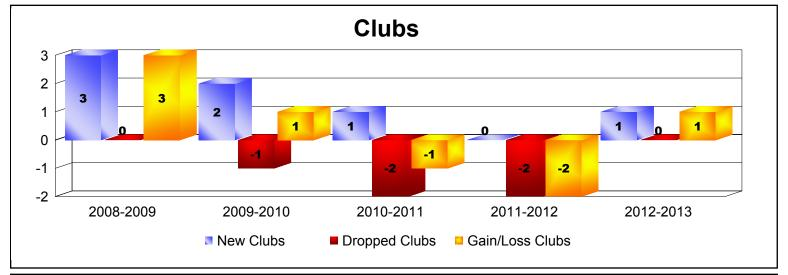
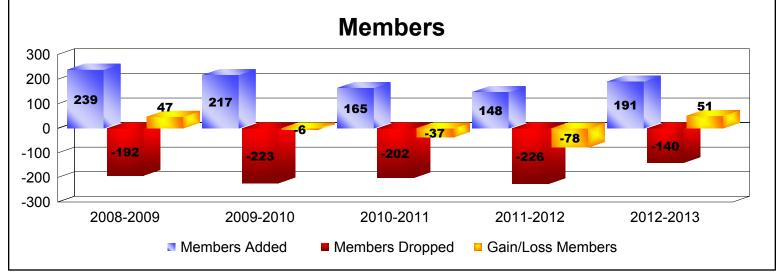
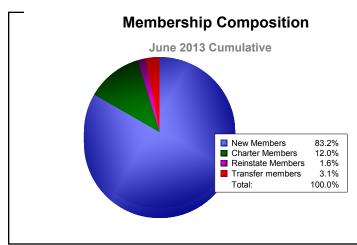
District A 16

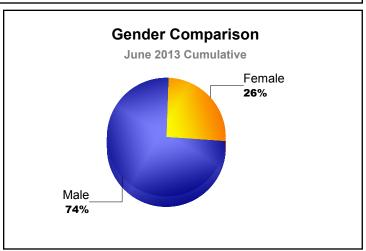
As of June 2013 Cumulative

Year	New Clubs	Dropped Clubs	Gain/ Loss Clubs	New Members	Charter Members	Reinstate Members	Transfer Members	Total Member Added	Total Members Dropped	Gain/ Loss Members
2008-2009	3	0	3	139	89	6	5	239	-192	47
2009-2010	2	-1	1	127	69	8	13	217	-223	-6
2010-2011	1	-2	-1	102	44	8	11	165	-202	-37
2011-2012	0	-2	-2	117	0	13	18	148	-226	-78
2012-2013	1	0	1	159	23	3	6	191	-140	51
Average	1	-1	0	129	45	8	11	192	-197	-5









MBR0065 Page 1 of 1 9/12/2013 11:21:29AM